CPN Retail Growth Leasehold Property Fund 4<sup>th</sup> Quarter 2013 and Full Year 2013 Financial Results 25<sup>th</sup> March 2014



## **Important Notice**

- The information contained in this presentation is for information purposes only and does not constitute an
  offer or invitation to sell or the solicitation of an offer or invitation to purchase or subscribe for units in CPN
  Retail Growth Leasehold Property Fund (CPNRF and units in CPNRF, "Units") in any jurisdiction nor should it or
  any part of it form the basis of, or be relied upon in any connection with, any contract or commitment
  whatsoever.
- This presentation may include information which is forward-looking in nature. Forward-looking information involve known and unknown risks, uncertainties and other factors which may impact on the actual outcomes, including economic conditions in the markets in which CPNRF operates and general achievement of CPNRF business forecasts, which will cause the actual results, performance or achievements of CPNRF to differ, perhaps materially, from the results, performance or achievements expressed or implied in this presentation.
- This presentation has been prepared by the CPNRF Property Manager. The information in this presentation has not been independently verified. No representation, warranty, express or implied, is made as to, and no reliance should be placed on, the fairness, accuracy, completeness or correctness of the information and opinions in this presentation. None of the CPNRF Property Manager or CPNRF Fund Manager or any of its agents or advisers, or any of their respective affiliates, advisers or representatives, shall have any liability (in negligence or otherwise) for any loss howsoever arising from any use of this presentation or its contents or otherwise arising in connection with this presentation.
- This presentation is made, furnished and distributed for information purposes only. No part of this
  presentation shall be relied upon directly or indirectly for any investment decision-making or for any other
  purposes.
- This presentation and all other information, materials or documents provided in connection therewith, shall not, either in whole or in part, be reproduced, redistributed or made available to any other person, save in strict compliance with all applicable laws.

		Page
1.	Operations	5
2.	Financial Highlights	11
3.	Q&A	

# 1. Operations

# Leasable Area and Occupancy

#### Occupancy rate of CPNRF Portfolio slightly increased QoQ

		Occupancy Rate <sup>/1</sup>					
	Gross Area	Leaseable Area	Number of Tenants <sup>/2</sup>	31 Mar 13	30 Jun 13	30 Sep 13	31 Dec 13
Rama 2	251,182	87,086	310	98.4%	95.2%	95.3%	95.9%
Rama 3	169,740	37,255	244	98.1%	97.3%	97.0%	97.7%
PinKlao (Plaza)	135,018	21,730	116	98.8%	99.2%	99.1%	100.0%
Pinklao Office Tower A&B	50,653	33,760	104	97.0%	98.5%	97.6%	98.1%
Total	606,593	179,831	774	98.1%	96.7%	<b>96</b> .5%	97.2%

Source: CPN

Note:

<sup>/1</sup> Anchor and shop tenants only

<sup>/2</sup> Number of tenants excluding those with long-term lease with upfront rent, kiosks, carts, ATMs and coin machines as at 31 December 2013

#### 

### New and Renewed Lease Profile

#### Rental rates for the 3 malls have continued to grow by 5.8%

	From 1 January to 31 December 2013 <sup>/1</sup>							
	Renev	val and New Lea	Increase / (Decrease) in					
	No. of Leases	Area (sqm)	% of Total <sup>/2</sup>	Rental Rate (p.a.) <sup>/3</sup>				
Rama 2	71	7,313	8.4%	6.5%				
Rama 3	40	8,254	22.2%	6.3%				
Pinklao (Plaza)	23	3,726	17.1%	5.8%				
Pinklao Office Tower A & B	12	8,063	23.9%	4.5%				
Total	146	27,356	15.2%	5.8%				

Source: CPN

Note:

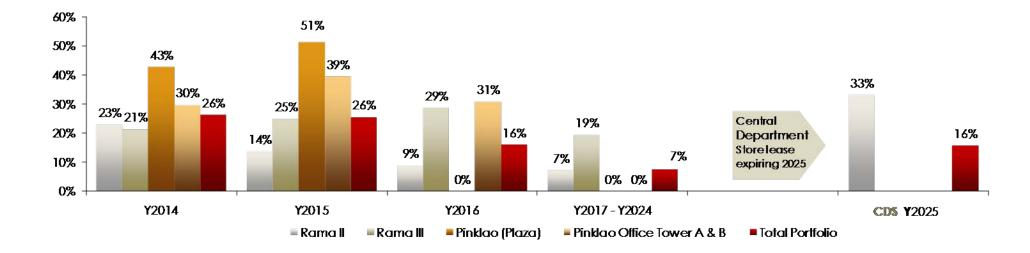
<sup>/1</sup> Exclude rental agreements < 1 year

<sup>/2</sup> Percentage of leasable area as at 31 December 2013

<sup>/3</sup> Exclude rental agreements with revenue sharing clause

### Lease expiry profile

#### Well balanced lease expiry profile

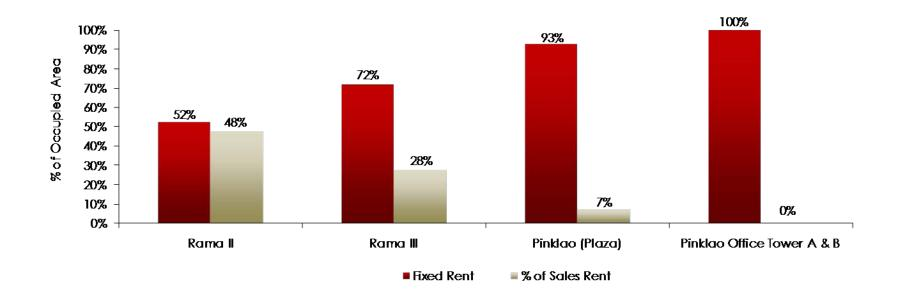


Source: CPN

Note:

- 1. Percentage of total occupied area as at 31 December 2013
- 2. Exclude rental agreements < 1 year

### **Rental Structure Profile**



#### Note:

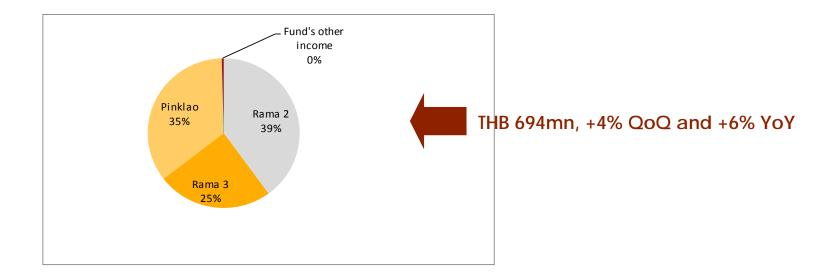
1.% of total occupied area excluding those with long-term lease with upfront rent as at 31 December 2013

2.% of total number of tenants excluding those with long-term lease with upfront rent, kiosks, carts, ATMs and coin machine as at 30 September 2013

# 2. Financial Highlights

### Income breakdown : 4Q13

Good performance across the three assets maintains both QoQ and YoY growths for the Fund



### Profit & Loss

#### Net Investment Income slightly increased by 1% QoQ and 5% YoY

Unit : Baht Million	4Q13	3Q13	QoQ	4Q12	YoY
Property level					
Total income	691	666	+4%	652	+6%
Total expenses	(56)	(40)	+40%	(52)	+8%
Property management fees	(87)	(85)	+2%	(81)	+7%
Net income from property level	548	541	+1%	518	+6%
Fund level					
Other income	3	5	-43%	6	-52%
Fund management fee and etc.	(7)	(7)	-0%	(7)	+0%
Interest expenses	(5)	(5)	-7%	(6)	-18%
Net investment income	540	534	+1%	512	+5%
Net realised (loss)/gain on investments	(0)	-	-	1	-100%
Net unrealised (loss) gains from investment	484	210	+130%	164	+195%
Net increase in net assets	1,023	744	+38%	676	+51%

### **Balance Sheet**

Unit : Baht Million except indicated	Dec-13	Sep-13	QoQ
Investments in properties at fair value	18,535	18,043	+3%
Cash and near cash	995	986	+1%
Other assets	250	286	-13%
Total Assets	19,780	19,314	+2%
A/P and accrued expenses	99	93	+7%
Deposits received from customers	802	796	+1%
Loan from SCB	340	375	-9%
Other liabilities	712	238	+199%
Total Liabilities	1,953	1,502	+30%
Capital received from unitholders	15,764	15,764	0%
Retained earnings	2,063	2,048	+1%
Net Asset Values	17,827	17,812	+0%
NAV per unit (Baht)	10.8942	10.8855	+0%

### **Distribution Summary**

#### Interim Dividend (1 Oct - 15 Dec 2013)

#### (DPU of Bt 0.3000, THB 0.25 from net profit and THB 0.05 from retained earnings)

Unit : Baht Million except indicated	4Q13	3Q13	QoQ	4Q12	YoY
Net investment income	540	534	+1%	512	+5%
Actual distribution					
via Dividend <sup>/1</sup>	491	518	-5%	471	+4%
Baht per unit	0.3000	0.3167	-5%	0.2880	+4%
via Par Reduction	-	-	-	-	-
Baht per unit	-	-	-	-	-
Total distribution	491	518	-5%	471	+4%
Baht per unit	0.3000	0.3167	-5%	0.2880	+4%
% of Net investment income	91%	97%	<b>-6%</b>	92%	-1%
Annualised distribution yield <sup>/2</sup>	9.5%	8.3%	+1%	7.5%	+2%

<sup>/1</sup> Dividend paid from operating profit period from 1 Oct 2013 – 15 Dec 2013

<sup>/2</sup> Based on unit price of 15.30 Baht as at 26 Feb 2014 (For the current quarter and next 9 months)

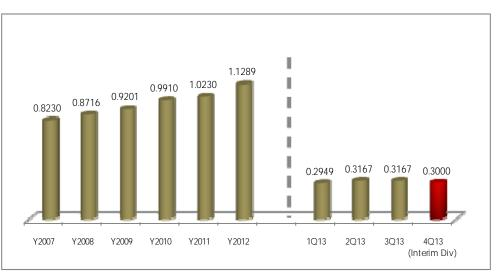
### **Shareholder Structure and Dividend**

Listed on the SET	23 August 2005
Units Outstanding	1,636.3M Units
Registered Fund Size	Baht 15,764.0M
NAV (Dec 2013)	Baht 10.8942
NAV (Dec 2013)	Baht 10.8942

#### Dividend Policy

- 4 times a year
- Pay out a minimum of 90% of distributable income

DPU



	2007	2008	2009	2010	2011	2012	1Q13	2Q13	3Q13	4Q13/2
Annualized Yield <sup>/1</sup>	9.09%	11.17%	9.95%	8.26%	7.75%	5.94%	5.88%	6.45%	7.60%	7.82%

Note:

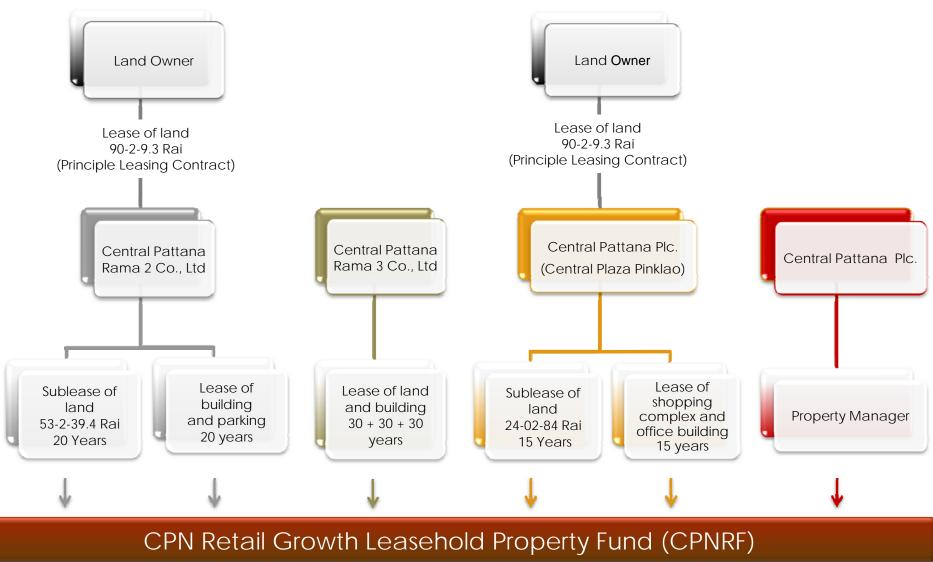
<sup>/1</sup> Based on unit price as at the end of each period (For the previous 12 months) <sup>/1</sup> Based on unit price as at 27 Dec 2013 (From 1 Jan -15 Dec 2013)

#### **Unitholders Information**

(as at 21<sup>st</sup> Nov 2013)

THAI	87.88%
CPN	27.91%
Institution	20.44%
Individual	39.53%
FOREIGN	12.12%
Institution	12.10%
Individual	0.02%

### **CPNRF Fund Structure**



# **CPNRF Fund Information**

Name	CPN Retail Growth Leasehold Property Fund ("CPNRF")
Property Manager	Central Pattana Public Company Limited ("CPN")
Fund Manager	SCB Asset Management Company Limited
Trustee	Kasikorn Bank Public Company Limited
Registrar	The Siam Commercial Bank Public Company Limited
Assets	CentralPlaza Rama 2, CenteralPlaza Ratchada-Rama 3, CentralPlaza Pinklao
Туре	Property Fund Type I (Indefinite Life)
Total Fund Size	Baht 15,764.0 MB
Fund Registered Date	11 August 2005
Fund Investing Date	15 August 2005 for CentralPlaza Rama 2 16 August 2005 for CentralPlaza Ratchada-Rama 3 4 November 2009 for CentraPlaza Pinklao
Fund Listed Date	23 August 2005
Secondary Market	The Stock Exchange of Thailand ("SET")